IB-3 AND IC-3 SERIES



IB-3 and IC-3 series devices can be used with all Omron Microscan 5V, 15-pin barcode readers.*

IB-3USB

The IB-3USB is a USB keyboard wedge device that sends data from a reader to a PC's USB port to be translated as keyboard data.

- · RS-232 is connected to IB-3USB.
- · Power is provided from the USB connector.
- · Available with USB 2.X to serial 9-pin RS-232 connector.



IC-3USB

The IC-3USB allows the barcode reader to be connected to a PC's USB 1.X connector.

- When the barcode reader is connected through the IC-3USB, its data is compatible with the USB 1.X protocol.
- The IC-3USB allows the barcode reader to draw 5 VDC from the USB connector, thus allowing the IC-3USB and a reader to function without an external power supply.



The IC-332 allows the barcode reader to be connected to the IB-131.

- The IC-332 provides 5VDC for the barcode reader from the 10-28V power, which is connected to the IB-131.
- The IC-332 provides optoisolation for the trigger input and programmable outputs of the barcode reader.

*The IC-3USB's 15-pin-to-9-pin converter must be used to connect the reader to the PC.

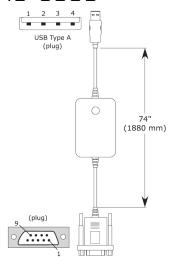
For more information on these products, visit www.microscan.com.





IB-3 AND IC-3 SERIES SPECIFICATIONS AND OPTIONS

IB-3USB



ELECTRICAL

Power: USB bus powered, 5VDC, +/- 5%, 200 mV p-p max. ripple, 260 mA and 50 mA @ 5 VDC (typ.) (scanner and wedge)

CE MARK

General immunity: EN 55024:1998 ITE Immunity Standard

Radiated and conducted emissions of ITE equipment:

EN 55022:98 ITE Disturbances

HOST CONNECTOR

9-Pin D-sub Plug

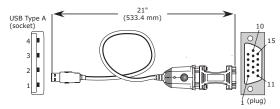
Pin	Signal
1	NC
2	RxD
3	TxD
4	NC
5	GND
6	NC
7	NC
8	NC
9	Power +5VDC

USB TYPE A CONNECTOR

4-Pin D-Sub Plug

Pin	Signal
1	+5
2	-Data
3	+Data
4	GND

IC-3USB



ELECTRICAL

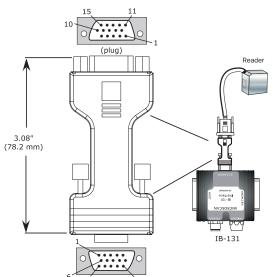
Power: USB bus powered, 5 VDC, +/- 5%, 200 mV p-p max. ripple, 260 mA & 50 mA @ 5VDC (typ.)

USB TYPE A CONNECTOR

4 Pin D-sub Plug

Pin	Signal		
1	+5		
2	-Data		
3	+Data		
4	GND		

IC-332



IC-332 TO SCANNER CONNECTOR

15 Pin D-sub Plug (with fixed nuts)

Pin No.	Host RS232	Host/Aux RS232	Host RS422/485	In/ Out
1	Power +5 VDC			Out
2	TxD	TxD	TxD(-)	In
3	RxD	RxD	RxD(-)	Out
4	Power/Signal Ground			
5	NC			
6	RTS	Aux TxD	TxD(+)	In
7	Output 1 TTL			In
8	Default configuration			Out
9	Trigger			Out
10	CTS	Aux RxD	RxD (+)	Out
11	Output 3 TTL			In
12	New Master (NPN)			Out
13	Chassis ground			
14	Output 2 TTL			In
15	NC			

Din Heat Heat/Aux Heat In/

IC-332 TO IB-131 CONNECTOR

15 Pin D-sub Plug (with thumb screws)

Pin	Host RS232	Host/Aux RS232	Host RS422/485	In/ Out
1	Power +10 to 28 VDC			In
2	Host TxD			Out
3	Host RxD	Host RxD	RxD(-)	In
4	Power/Signal Ground			
5	Trigger (–)			In
6	RTS	Aux TxD	TxD(+)	Out
7	Ouput 1 (+)			Out
8	Default configuration			In
9	Trigger (+)			In
10	CTS	Aux RxD	RxD (+)	In
11	Output 3 (+)			In
12	New Master (+)			In
13	Chassis ground			
14	Output 2 (+)			Out
15	Outputs 1,2,3 (-)			Out

ELECTRICAL

Input Power Requirements: 10–28VDC, 200 mV p–p max ripple, 54 mA and 9 mA @ 24VDC (typ.) (scanner and IC-332)

(plug)

DISCRETE I/O

Trigger Input: Optoisolated, 5–28V rated (23 mA at 24VDC)

New Master Input: Optoisolated, 5-28V rated (23 mA at 24VDC), New Master (–) to signal ground **Outputs (1,2,3):** Optoisolated, 1-28V rated, ($I_{CF} < 100$ mA max, must be limited by user)

CE MARK

General Immunity: EN 55024: 1998 ITE Immunity

Standard Radiated and Conducted Emissions: EN 55022: 1998 ITE Disturbances

SAFETY CERTIFICATIONS

FCC, UL/cUL, CE

RoHS-COMPLIANT

QMS CERTIFICATION

www.microscan.com/quality

©2018 Omron Microscan Systems, Inc. SP025_1F-EN-0218

Warranty-For current warranty information on these products, please



www.microscan.com